

# INTERNATIONAL EQUIPMENT COMPONENTS, INC.

Phone: 562.597.4533 eMail: sales@iec-corp.com Web: www.iec-corp.com | www.levelingmounts.com

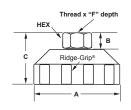
#### **MEDIUM-DUTY LEVELERS**

HI-PRO® POLY FIXED SOCKET

1-1/2" to 2" BASE DIAMETER

#### HI-PRO® POLY BASE FIXED SOCKET GLIDES

The IEC High Profile Steel and Stainless Steel Poly Base Fixed Socket Glide features IEC's Ridge-Grip® design and is ideal for light and medium-duty load requirements. The high-profile base is useful for raising kitchen equipment, furniture, grocery displays, fitness equipment, electronic equipment and other products for ease of cleaning, sweeping, mopping, ventilation, etc. The stud will tilt several degrees under load to compensate for unlevel surfaces. Cost-effective for applications not requiring a swivel base. Zinc plated steel socket and black polypropylene base, 1" thick. Two base sizes to choose from (1-1/2" to 2").





#### **Features**

- High-profile base
- Ridge-Grip® design
- Loads to 3000 lbs
- Steel and Stainless studs
- Corrosion resistant
- RoHS compliant

### **Applications**

- Kitchen Equipment
- Displays
- Appliances
- Instruments
- Furniture
- HVAC
- Stages
- Electronic equipment
- Medical equipment
- Enclosures
- Racks
- Conveyors
- Fitness equipment
- Machinery
- Work Tables

Steel	SS	Load	Thread	Hex	Α	В	С	F
High Profile	Steel and Stain	less Steel	Poly Base I	ixed S	ocket Gli	des		
IL140-4B-T	IL140-4BS-T	100	1/4-20	1/2	1-1/2	1/4	1-5/16	1/4
IL140-5B-T	IL140-5BS-T	500	5/16-18	1/2	1-1/2	3/8	1-7/16	1/4
IL140-6B-T	IL140-6BS-T	1000	3/8-16	1/2	1-1/2	1/2	1-9/16	3/8
IL140-7B-T	IL140-7BS-T	2000	1/2-13	1/2	1-1/2	1/2	1-9/16	3/8
IL140-8B-T	IL140-8BS-T	2500	5/8-11	5/8	1-1/2	5/8	1-11/16	1/2
IL140-9B-T	IL140-9BS-T	3000	3/4-10	3/4	1-1/2	3/4	1-13/16	5/8

Steel	SS	Load	Thread	Hex	Α	В	С	F
High Profile	Steel and Stain	less Stee	l Poly Base	Fixed So	cket G	lides		
IL141-4B-T	IL141-4BS-T	100	1/4-20	1/2	2	1/4	1-5/16	1/4
IL141-5B-T	IL141-5BS-T	500	5/16-18	1/2	2	3/8	1-7/16	1/4
IL141-6B-T	IL141-6BS-T	1000	3/8-16	1/2	2	1/2	1-9/16	3/8
IL141-7B-T	IL141-7BS-T	2000	1/2-13	1/2	2	1/2	1-9/16	3/8
IL141-8B-T	IL141-8BS-T	2500	5/8-11	5/8	2	5/8	1-11/16	1/2
IL141-9B-T	IL141-9BS-T	3000	3/4-10	3/4	2	3/4	1-13/16	5/8



# INTERNATIONAL EQUIPMENT COMPONENTS, INC.

Phone: 562.597.4533 eMail: sales@iec-corp.com Web: www.iec-corp.com | www.levelingmounts.com

#### **MEDIUM-DUTY LEVELERS**

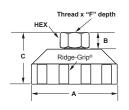
HI-PRO® POLY FIXED SOCKET—METRIC

1-1/2" to 2" BASE DIAMETER

#### HI-PRO® POLY BASE FIXED SOCKET METRIC GLIDES

The IEC High Profile Steel and Stainless Steel Poly Base Fixed Socket Metric Glide features metric threads and IEC's Ridge-Grip® design and is ideal for light and medium-duty load requirements. The high-profile base is useful for raising kitchen equipment, furniture, grocery displays, fitness equipment, electronic equipment and other products for ease of cleaning, sweeping, mopping, ventilation, etc.

The stud will tilt several degrees under load to compensate for unlevel surfaces. Cost-effective for applications not requiring a swivel base. Zinc plated steel socket and black polypropylene base, 1" thick. Two base sizes to choose from (1-1/2" to 2").





#### **Features**

- High-profile base
- Ridge-Grip® design
- Loads to 3000 lbs
- Steel and Stainless studs
- Corrosion resistant
- RoHS compliant

# **Applications**

- Kitchen Equipment
- Displays
- Appliances
- Instruments
- Furniture
- HVAC
- Stages
- Electronic equipment
- Medical equipment
- Enclosures
- Racks
- Conveyors
- Fitness equipment
- Machinery
- Work Tables

Steel	SS	Load	Thread	Hex	Α	В	С	F	
High Profile Steel and Stainless Steel Poly Base Fixed Socket Glides									
IL140-M6B-T	IL140-M6BS-T	100	M6x1.0	1/2	1-1/2	1/4	1-5/16	1/4	
IL140-M8B-T	IL140-M8BS-T	500	M8x1.25	1/2	1-1/2	3/8	1-7/16	1/4	
IL140-M10B-T	IL140-M10BS-T	1000	M10x1.5	1/2	1-1/2	1/2	1-9/16	3/8	
IL140-M12B-T	IL140-M12BS-T	2000	M12x1.75	1/2	1-1/2	1/2	1-9/16	3/8	
IL140-M16B-T	IL140-M16BS-T	2500	M16x2.0	5/8	1-1/2	5/8	1-11/16	1/2	
IL140-M20B-T	IL140-M20BS-T	3000	M20x2.5	3/4	1-1/2	3/4	1-13/16	5/8	

Steel	SS	Load	Thread	Hex	Α	В	С	F
High Profile S	Steel and Stainle	ess Stee	l Poly Base I	Fixed So	cket Gl	ides		
IL141-M6B-T	IL141-M6BS-T	100	M6x1.0	1/2	2	1/4	1-5/16	1/4
IL141-M8B-T	IL141-M8BS-T	500	M8x1.25	1/2	2	3/8	1-7/16	1/4
IL141-M10B-T	IL141-M10BS-T	1000	M10x1.5	1/2	2	1/2	1-9/16	3/8
IL141-M12B-T	IL141-M12BS-T	2000	M12x1.75	1/2	2	1/2	1-9/16	3/8
IL141-M16B-T	IL141-M16BS-T	2500	M16x2.0	5/8	2	5/8	1-11/16	1/2
IL141-M20B-T	IL141-M20BS-T	3000	M20x2.5	3/4	2	3/4	1-13/16	5/8



#### INTERNATIONAL EQUIPMENT COMPONENTS, INC.

Phone: 562.597.4533 eMail: sales@iec-corp.com Web: www.iec-corp.com | www.levelingmounts.com

#### **MEDIUM-DUTY LEVELERS**

HI-PRO® KNOB STYLE SOCKET

1-1/2" to 2" BASE DIAMETER

# HI-PRO® KNOB STYLE THRU-HOLE SOCKET GLIDES

The IEC High Profile Steel and Stainless Steel Knob Style Socket Glide with molded-in threaded nut and thru-hole features IEC's Ridge-Grip® design and is ideal for light and medium-duty load requirements. The high-profile base is useful for raising kitchen equipment, furniture, grocery displays, fitness equipment, electronic equipment and other products for ease of cleaning, sweeping, mopping, ventilation, etc. Zinc plated steel internal thread and black poly-propylene base, 1" thick. Two base sizes to choose from (1-1/2" to 2"). A 3/8-16 or 1/2-13 threaded screw or bolt can be installed from either the top or bottom of the socket glide.

# Thread x "B" depth Ridge-Grip® C



#### **Features**

- High-profile base
- Ridge-Grip® base design
- Loads to 2000 lbs
- Steel and Stainless studs
- Corrosion resistant
- RoHS compliant

# Socket Glide Bottom

#### **Applications**

- Kitchen Equipment
- Displays
- Appliances
- Instruments
- Furniture
- HVAC
- Stages
- Electronic equipment
- Medical equipment
- Enclosures
- Racks
- Conveyors
- Fitness equipment
- Machinery
- Work Tables

Steel	SS	Load	Thread	Α	В	С
High Profile S	Steel and Stainl	ess Steel	Knob Style Thru	-Hole Sock	et Glides	5
IIL140-6B-TH	IL140-6BS-TH	1000	3/8-16	1-1/2	1/2	1
IL140-7B-TH	IL140-7BS-TH	2000	1/2-13	1-1/2	1/2	1

Steel	SS	Load	Thread	Α	В	С
High Profile	Steel and Stain	less Steel I	Knob Style Thru-	Hole Soc	ket Glides	5
IL141-6B-TH	IL141-6BS-TH	1000	3/8-16	2	1/2	1
IL141-7B-TH	IL141-7BS-TH	2000	1/2-13	2	1/2	1

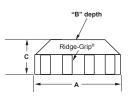
Note: Distance from bottom of center hole to bottom of base = 5/16"

#### HI-PRO® KNOB STYLE THRU-HOLE NON-THREADED GLIDES

The IEC High Profile Knob Style Socket Glide with a thru-hole to accept your own wood screw, machine screw or rivet, etc. is ideal for light and medium-duty load requirements. The high-profile base is useful for raising kitchen equipment, furniture, grocery displays, fitness equipment, electronic equipment and other products for ease of cleaning, sweeping, mopping, ventilation, etc.



Note: Distance from bottom of center hole to bottom of base = 5/16''





P/N	Load	Hole Size	А	В	С
High Profile	Knob Style T	hru-Hole Non-Threa	aded Socket G	lides	
IL140-THNT	1000	11/32	1-1/2	11/16	1
IL141-THNT	2000	11/32	2	11/16	1